

### Our Journey 2025 Report, 2023

This is a report of the 2023 CRCNA congregational survey that **1,530** of your congregants completed. This report contains five sections.

**Our Journey 2025 Milestones:** The first section consists of Our Journey 2025 Milestones, along with a few matrix questions from the Individual Items.

**Diaconal Ministry:** The second section contains all of the questions about diaconal ministry within your congregation.

**Multiple Choice:** The third section contains all of the matrix questions from the Individual Items, along with church involvement, CRC loyalty and support, and financial contributions.

**Demographics:** The fourth section contains demographic information for your congregation compared with other participating congregations.

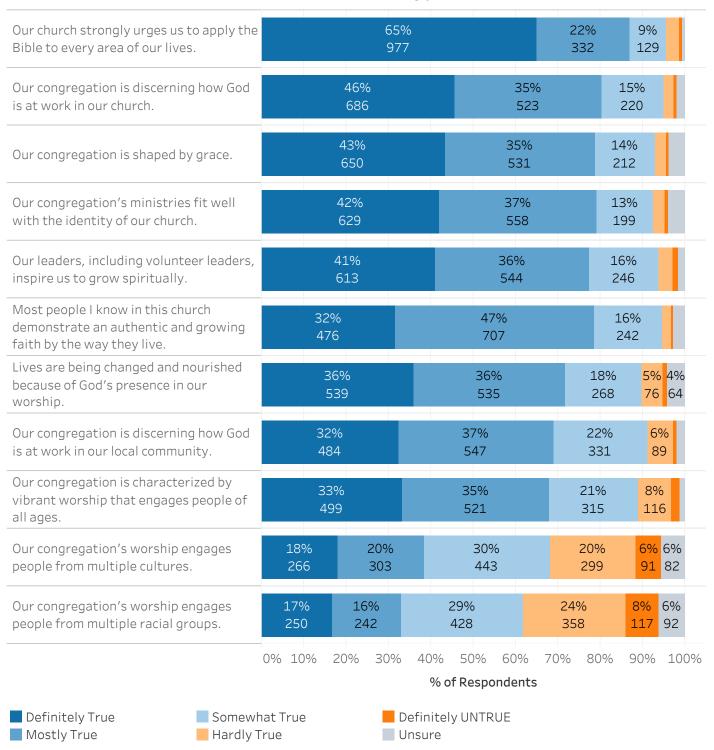
We hope this information is fruitful for you and your congregation.

Peace and Blessings, Christian Reformed Church in North America DataWise Consulting, LLC



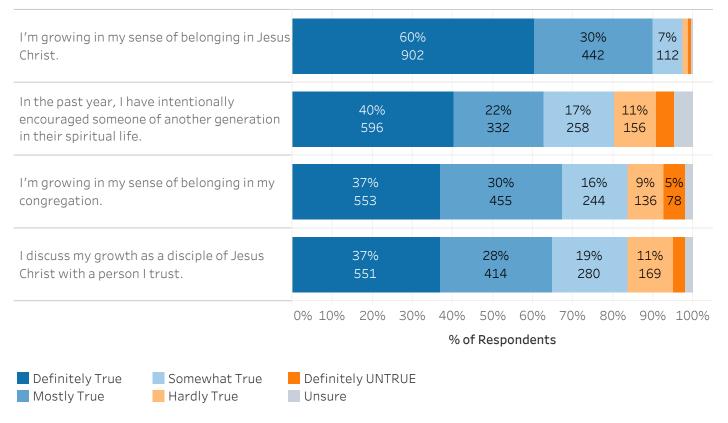
#### Cultivating Prayer and Spiritual Discipline

Please indicate how true each statement is concerning your church:



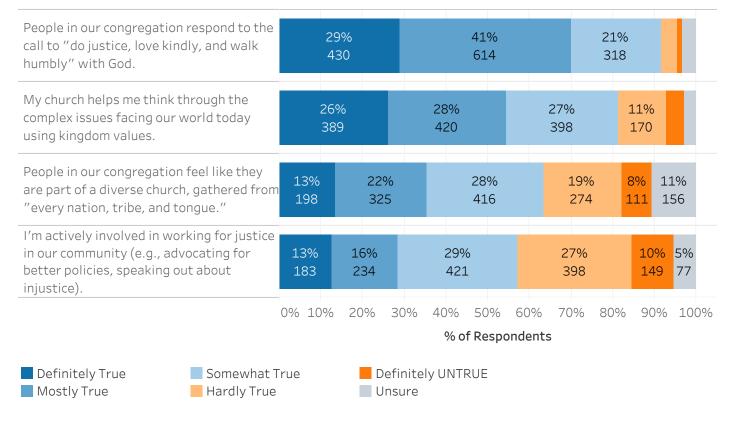
#### Listening to Generational Voices

Please indicate how true each statement is concerning yourself:



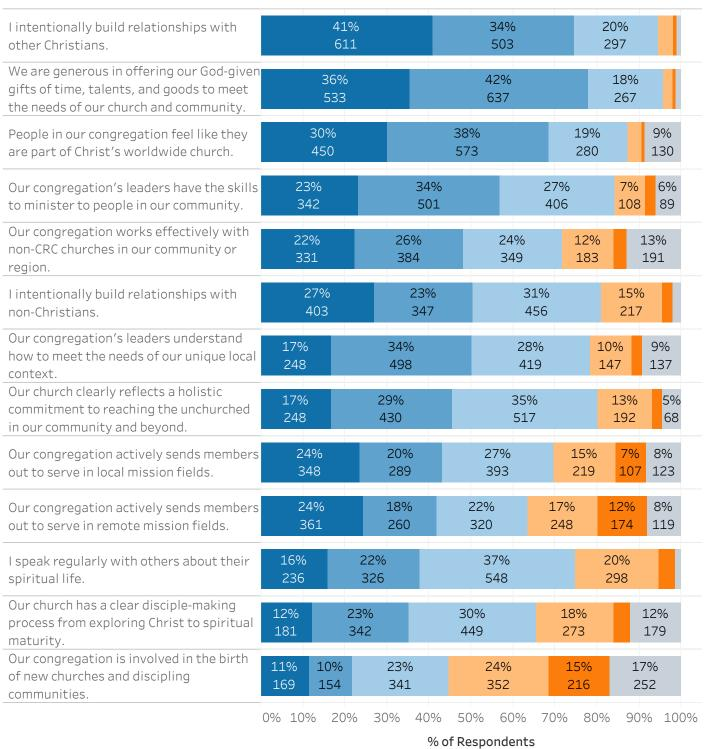
#### **Diversity and Unity**

Please indicate how true each statement is concerning your church and yourself:



#### Discovering the Gospel

Please indicate how true each statement is concerning your church and yourself:



■ Definitely True ■ Somewhat True ■ Definitely UNTRUE ■ Mostly True ■ Unsure

#### **Diaconal Ministry**

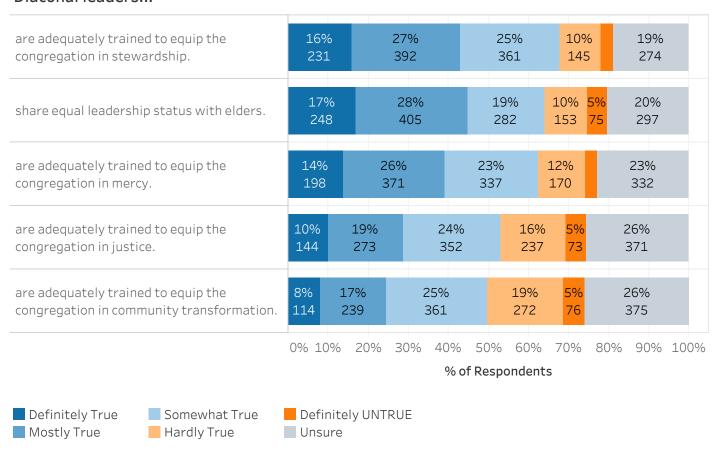
| Q317. Which of the following would you say is | Deacons who are formally ordained congregational leaders. | 54.8% |
|---|---|-------|
| primarily responsible for equipping diaconal  | A pastor on the church staff.                             | 18.8% |
| ministry at [your church]?                    | Non-ordained lay volunteers.                              | 6.5%  |
|   | Some other person or group                                | 5.4%  |
|   | A non-ordained member of the church staff.                | 2.0%  |

3.8%

#### Please indicate how true each statement is concerning your church:

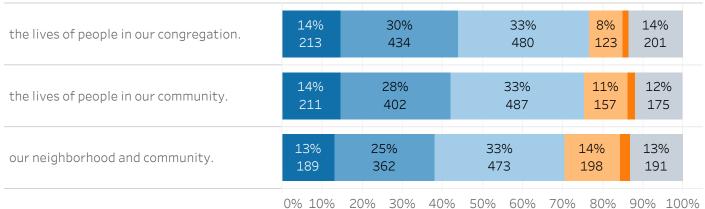
An ordained elder(s).

#### Diaconal leaders...



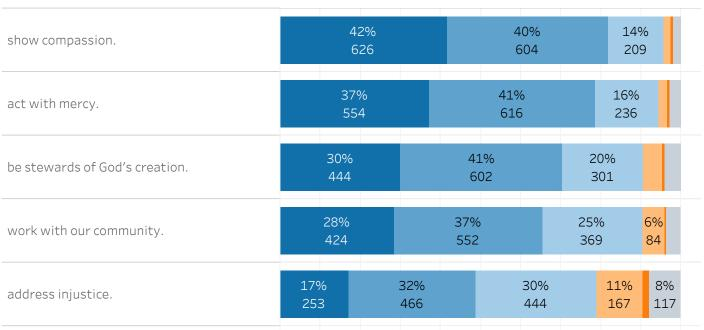
#### Please indicate how true each statement is concerning your church:

#### Our diaconal work is transforming...

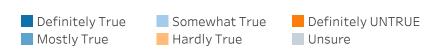


0% 10% 20% 30% 40% 50% 60% 70% 80% 90% 100% % of Respondents

#### People in our congregation are equipped to...



0% 10% 20% 30% 40% 50% 60% 70% 80% 90% 100% % of Respondents

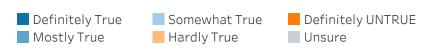


## Please indicate how true each statement is concerning yourself:

| support diaconal work through giving financially.   |                    | 67%<br>982 |            |             |                       | 7%<br>.07 |
|---|--------------------|------------|------------|-------------|-----------------------|-----------|
| l live in a way so that I represent Christ to others.                                       | 28%<br>410         |            | 53%<br>776 |             | 15 <sup>9</sup><br>21 |           |
| I know my neighbors.  | 35%<br>513         |            | 31%<br>454 |             | 3%<br>342             | 7%<br>104 |
| I support diaconal work by praying with and for it.   | 33%<br>477         |            | 31%<br>451 | 25<br>35    |                       | 7%<br>LO1 |
| am aware of the work of the deacons or diaconal leaders.                                    | 31%<br>457         |            | 33%<br>488 | 22<br>33    |                       | %<br>17   |
| am involved in diaconal work by being a steward of God's creation.                          | 25%<br>365         |            | 5%<br>23   | 23%<br>336  |                       | 7%<br>102 |
| l could use more training or resources in diaconal work.                                    | 18%<br>258         | 26%<br>359 | 22%<br>311 | 8% 6<br>114 |                       | )%<br>76  |
| l live in my church's neighborhood.   | 32%<br>465         | 12%<br>170 | 15%<br>213 | 12%<br>172  | 29%<br>425            |           |
| am involved in diaconal work by working with others in my community for its transformation. | 11% 20%<br>159 282 |            | 29%<br>108 | 22%<br>313  | 10%<br>140            | 9%<br>128 |
| am involved in diaconal work through serving regularly.                                     | 13% 13%<br>190 192 | 26%<br>375 |            | 20%<br>291  | 19%<br>272            | 8%<br>115 |
| am interested in getting more involved in diaconal work.                                    | 6% 13%<br>89 176   | 28%<br>400 | 21%<br>298 |             |                       | 9%<br>70  |
| know the people in the neighborhood that my church is located in.                           | 11% 10%<br>156 145 | 25%<br>360 | 25%<br>371 |             | 28%<br>405            |           |
| have received training to equip me to do diaconal work.                                     | 10% 11%<br>143 161 | 17%<br>245 | 23%<br>330 |             | 0%<br>33              | 8%<br>118 |

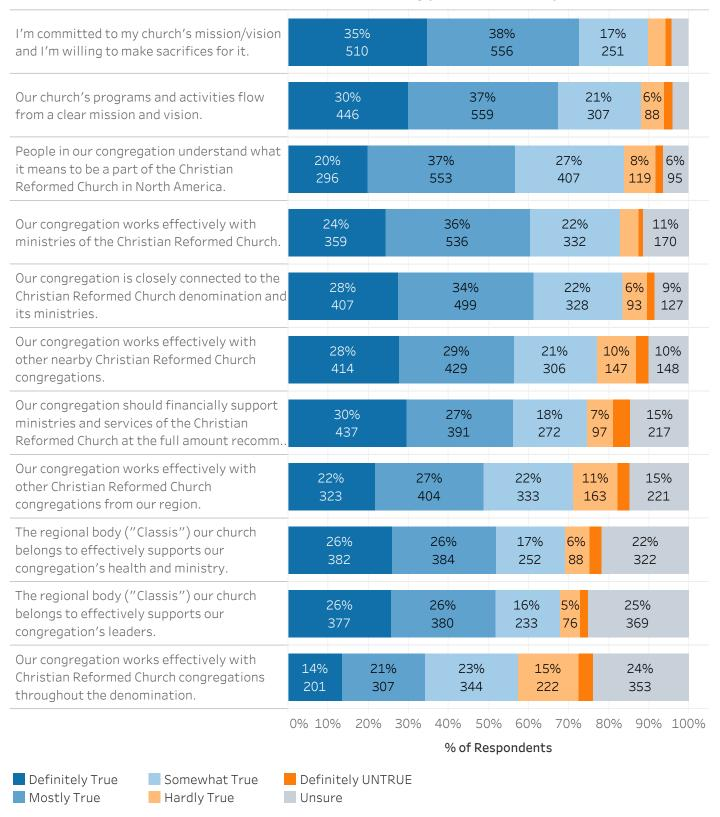
A. 65

% of Respondents



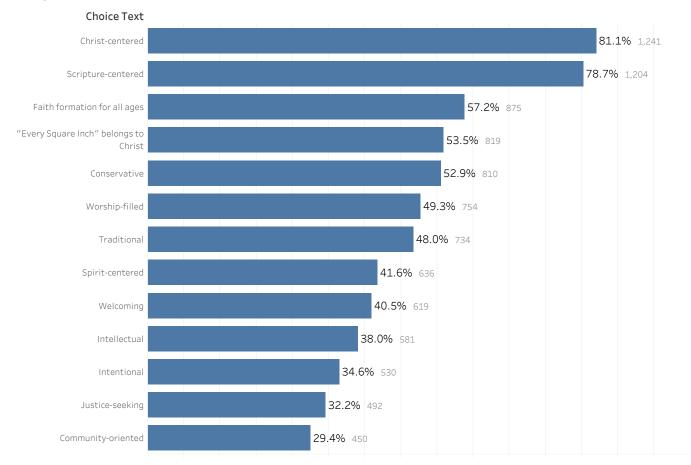
#### Individual Items

Please indicate how true each statement is concerning your church and yourself:



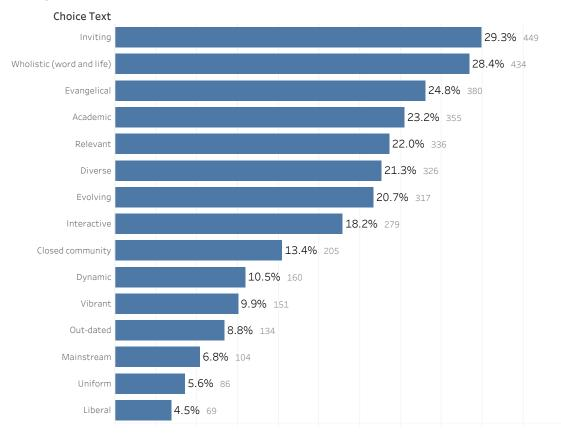
#### What Christian Reformed Means

To me, the term "Christian Reformed" means:

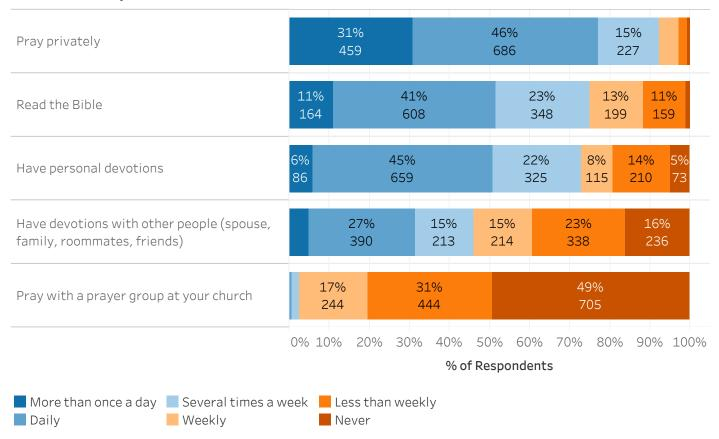


#### What Christian Reformed Means

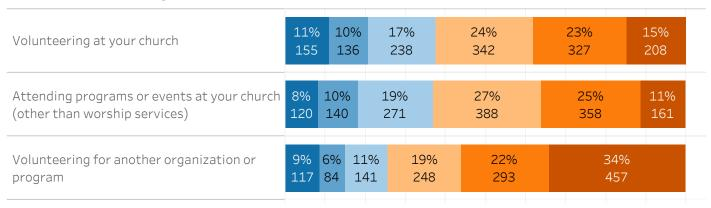
To me, the term "Christian Reformed" means:



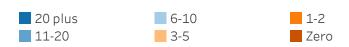
#### How often do you:



## Please indicate how many hours you spent during an average month over the last year in each of the following:



0% 10% 20% 30% 40% 50% 60% 70% 80% 90% 100% % of Respondents



## Worship and Belonging

| Q41. How much                                      | Very high enthusiasm                  | 16.6%         |
|--|---------------------------------------|---------------|
| enthusiasm do you feel, in general, about the work | Moderately high enthusiasm            | <b>5</b> 0.3% |
| and programs of [this church]?                     | Moderately low enthusiasm             | 19.7%         |
| endrenj.   | Very low enthusiasm                   | 8.6%          |
|  | Unsure                                | 2.9%          |
| Q49. Do you have a strong                          | A strong/growing sense of belonging   | 30.3%         |
| sense of belonging to [this church]?               | Yes, about the same as last year      | 36.3%         |
|  | Yes, but not as strong as in the past | 20.8%         |
|  | No, but I am happy as I am            | 2.5%          |
|  | No, and I wish I did by now           | 5.2%          |
|  | No, but I am new to [this church]     | 1.3%          |
|  | Unsure                                | 1.7%          |
| Q51. Every individual and                          | Prefer needs met/gifts used now       | 11.5%         |
| family has particular needs and gifts with         | Lean toward needs met/gifts used      | 15.9%         |
| which to serve. Do you prefer a long-term          | Neutral, don't lean either way        | 10.5%         |
| relationship with a                                | Lean toward long-term relationship    | 26.6%         |
| particular congregation, even if some              | Prefer a long-term relationship       | 26.0%         |
| needs go unmet and gifts                           | Unsure                                | 6.7%          |

### **Financial Contribution**

| Q46. Approximately how                               | Nothing           | 0.8%          |
|--|-------------------|---------------|
| much did your household contribute to [this church]? | \$1-\$499         | <b>3</b> .6%  |
| contribute to [this charting:                        | \$500-\$999       | <b>3</b> .8%  |
|  | \$1,000-\$1,499   | <b>4</b> .6%  |
|  | \$1,500-\$1,999   | ● 3.3%        |
|  | \$2,000-\$2,499   | <b>4.8%</b>   |
|  | \$2,500-\$2,999   | • 4.2%        |
|  | \$3,000-\$3,499   | <b>4.8%</b>   |
|  | \$3,500-\$3,999   | <b>4</b> .7%  |
|  | \$4,000-\$4,499   | <b>5.1%</b>   |
|  | \$4,500-\$4,999   | <b>4.4%</b>   |
|  | \$5,000-\$7,499   | <b>17.1%</b>  |
|  | \$7,500-\$9,999   | ● 8.4%        |
|  | \$10,000-\$14,999 | ● 9.3%        |
|  | \$15,000 or more  | ● 7.9%        |
|  | Unsure            | ● 3.2%        |
| Q47. Approximately how                               | Nothing           | <b>1</b> .9%  |
| much did your household contribute to all            | \$1-\$499         | <b>1</b> 2.2% |
| othercharitable causes                               | \$500-\$999       | <b>11.0%</b>  |
| (excluding what you                                  | \$1,000-\$1,499   | ● 9.9%        |
| reported in the previous question).                  | \$1,500-\$1,999   | ● 7.3%        |
| ,  | \$2,000-\$2,499   | ● 6.7%        |
|  | \$2,500-\$2,999   | ● 3.5%        |
|  | \$3,000-\$3,499   | ● 3.4%        |
|  | \$3,500-\$3,999   | ● 2.5%        |
|  | \$4,000-\$4,499   | ● 2.4%        |
|  | \$4,500-\$4,999   | 2.0%          |
|  | \$5,000-\$7,499   | ● 6.8%        |
|  | \$7,500-\$9,999   | ● 3.3%        |
|  | \$10,000-\$14,999 | <b>4.8%</b>   |
|  | \$15,000 or more  | ● 6.4%        |
|  | Unsure            | <b>4.6%</b>   |

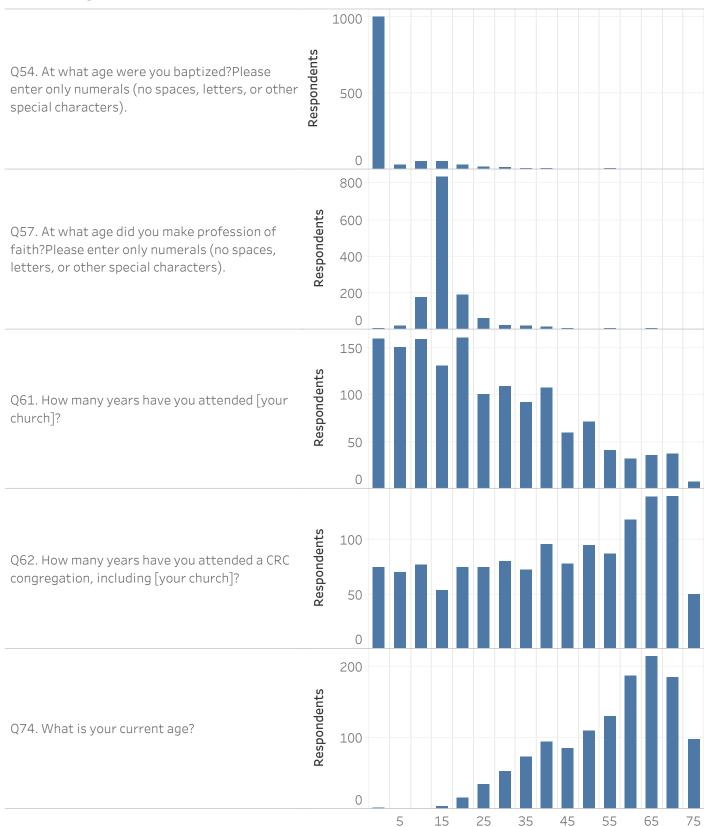
### Spiritual Condition

| Q12. How would you say<br>your spiritual life and faith<br>has changed over the last<br>12 months? | Has grown significantly    | 28.8% |
|--|----------------------------|-------|
|  | Has grown a little         | 40.7% |
|  | Has been stable            | 19.5% |
|  | Has declined a little      | 6.9%  |
|  | Has declined significantly | 1.8%  |

### Membership, Baptism, Loyalty and Heritage

| Q50. How would you describe your loyalty to        | I am very loyal to [this church].     |      |          |       | 65.6 | 5%    |
|--|---------------------------------------|------|----------|-------|------|-------|
| [this church]?                                     | I am somewhat loyal to [this church]. |      | 25.6     | %     |      |       |
|  | I am not very loyal to [this church]. | 3.6% |          |       |      |       |
|  | I feel no loyalty to [this church].   | 1.8% |          |       |      |       |
| Q53. Have you been                                 | Yes                                   |      |          |       |      | 97.8% |
| baptized?  | No                                    | 0.6% |          |       |      |       |
| Q55. Were you baptized in                          | Yes                                   |      |          |       | 65.0 | %     |
| a CRC congregation?                                | No                                    |      | 32       | 1.8%  |      |       |
| Q56. Have you made a                               | Yes                                   |      |          |       | 9    | 3.5%  |
| public profession of faith?                        | No                                    | 3.6% |          |       |      |       |
| Q58. Did you make                                  | Yes                                   |      |          |       |      | 75.0% |
| profession in a CRC congregation?                  | No                                    |      | 17.6%    |       |      |       |
| Q60. How would you                                 | I am very loyal to the CRC.           |      |          | 47.   | 5%   |       |
| describe your loyalty to the<br>Christian Reformed | I am somewhat loyal to the CRC.       |      |          | 35.7% |      |       |
| Church?  | I am not very loyal to the CRC.       | 7.29 | <b>%</b> |       |      |       |
|  | I feel no loyalty to the CRC.         | 4.7% |          |       |      |       |
| Q65. Which generations of                          | Great-great or more                   | •    | 16.7%    |       |      |       |
| your ancestors have been involved in the           | Some great-grandparents               |      | 18.6%    |       |      |       |
| Christian Reformed<br>Church?                      | Some grandparents                     |      | 20.3%    |       |      |       |
|  | My parents                            |      | L4.4%    |       |      |       |
|  | None, I'm the first generation        |      | 25.49    | %     |      |       |

#### Years of Age and Attendance



#### Church Health

| Q34. Please describe [this church's] current health:  | Awful                 | 1.9%  |
|---|-----------------------|-------|
| church sj current health.   | Poor                  | 9.2%  |
|   | Fair                  | 20.9% |
|   | Good                  | 41.3% |
|   | Great                 | 19.1% |
| Q35. Please describe [this  | Awful                 | 1.0%  |
| church's] health five years<br>ago:   | Poor                  | 5.4%  |
|   | Fair                  | 21.5% |
|   | Good                  | 45.2% |
|   | Great                 | 14.2% |
| Q36. The life cycle of a  | Infancy/childhood     | 0.8%  |
| congregation can be likened to the life cycle of a person.  | Adolescence           | 1.8%  |
| From the following life cycle stages, select the one that comes closest to where you think your congregation is | Young adulthood       | 24.6% |
|   | Maturing adulthood    | 33.3% |
| today.  | Empty nest/retirement | 26.9% |
|   | Old age/dying         | 7.5%  |

#### Church Involvement

| Q13. How often do you                               | Never                               | 0.6%          |       |
|---|-------------------------------------|---------------|-------|
| attend Sunday morning worship services?             | Less than one Sunday a month        | 2.2%          |       |
|   | One Sunday a month                  | 1.6%          |       |
|   | Two or three Sundays a month        | <b>1</b> 3.1% |       |
|   | Every Sunday                        |               | 79.8% |
|   | No answer                           | 1.4%          |       |
| Q14. How often do you                               | Never                               | 9.0%          |       |
| attend Sunday evening worship services?             | Less than one Sunday a month        | 3.6%          |       |
|   | One Sunday a month                  | 2.0%          |       |
|   | Two or three Sundays a month        | 4.5%          |       |
|   | Every Sunday                        | 9.7%          |       |
|   | [This church] does not have evenin  |               | 68.5% |
|   | No answer                           | 1.4%          |       |
| Q15. How often do you                               | Never                               | 28.9%         |       |
| attend church education classes for adults at [this | Less than once a month              | 11.4%         |       |
| church] (aside from Bible studies)?                 | Once a month                        | 5.0%          |       |
| 0000,   | Two or three times a month          | 5.0%          |       |
|   | Almost every week                   | 5.9%          |       |
|   | Every week                          | 5.8%          |       |
|   | Does not apply - no classes for adu | 31.4%         |       |
|   | Professing member (have made pu     |               | 89.2% |
| describes your connection with [this church]?       | Baptized member (have not made      | 1.3%          |       |
|   | Regular attender                    | 6.3%          |       |
|   | Occasional visitor                  | 0.5%          |       |
|   | None of the above                   | 0.9%          |       |

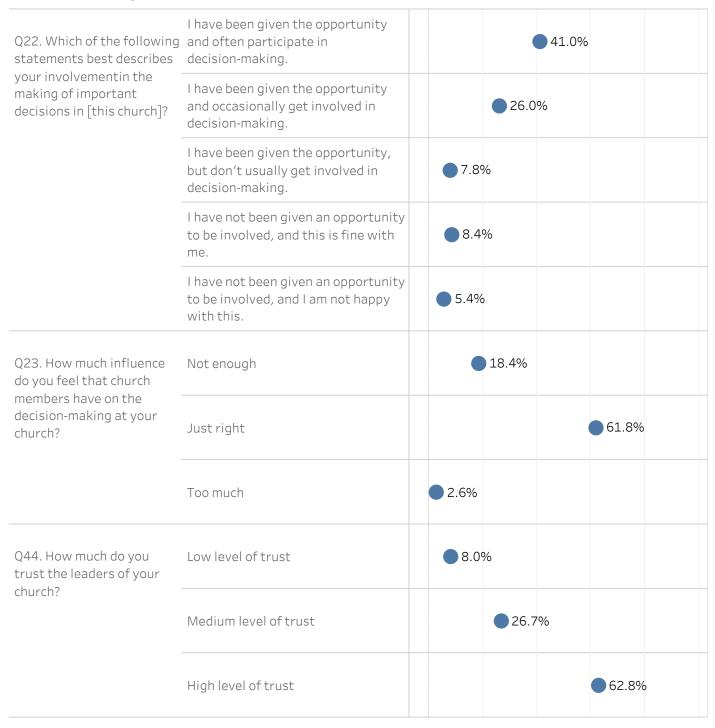
#### **CRC Agencies and Ministries**

Q66. Which of the following ministries and agencies of the CRCNA do you believe are making a positive, significant contribution to [your church]?

| 11: | stries                              |            |             |            |             |               |       |  |
|-----|-------------------------------------|------------|-------------|------------|-------------|---------------|-------|--|
| g   | Race Relations                      |            | <b>1</b> 3. | 0%         |             |               |       |  |
|     | Calvin Seminary                     |            |             |            | •           | 37.6%         |       |  |
|     | Canadian Ministries                 |            | <b>1</b>    | 5.1%       |             |               |       |  |
|     | Chaplaincy Ministries               |            | • 1         | 5.7%       |             |               |       |  |
|     | Disability Concerns                 |            |             | 20.8       | %           |               |       |  |
|     | Partners Worldwide                  |            | 7.5%        |            |             |               |       |  |
|     | Pastor-Church Relations             |            |             |            | 26.9%       |               |       |  |
|     | World Renew (CRWRC)                 |            |             |            |             |               | 61.6% |  |
|     | Calvin University                   |            |             | <b>2</b> 4 | 4.9%        |               |       |  |
|     | Communications Resources (Faith     |            |             |            | 32.2        | 2%            |       |  |
|     | Leadership Diversity                | • 6        | 5.7%        |            |             |               |       |  |
|     | Resonate Global Mission             |            |             |            |             | • 4           | 5.8%  |  |
|     | Social Justice                      |            | •           | 17.3%      |             |               |       |  |
|     | Canadian Indigenous Ministry        |            | 11.4        | .%         |             |               |       |  |
|     | Centre for Public Dialogue (Canada) | • 6        | .3%         |            |             |               |       |  |
|     | Dynamic Youth                       |            | 10.09       | 6          |             |               |       |  |
|     | Faith Formation                     |            |             | <b>2</b> 4 | 1.8%        |               |       |  |
|     | Ministry Planning (such as Our Jou  | •          | 8.2%        |            |             |               |       |  |
|     | Raise Up Global Ministries (Timoth  | 0.1%       |             |            |             |               |       |  |
|     | ReFrame Ministries                  |            |             | 21.2       | %           |               |       |  |
|     | Safe Church                         |            |             |            | <b>3</b> 3. | 0%            |       |  |
|     | Worship                             |            |             |            |             | 39.6%         | ó     |  |
|     | Church bulletins and newsletters    |            |             |            |             | 56.           | 7% 🔵  |  |
| t   | Direct mail                         | <b>5</b> . | 5%          |            |             |               |       |  |
| L   | I prefer not to receive information | • 4.2      | 2%          |            |             |               |       |  |
| _   | Ministry videos                     |            |             | 22.4       | 4%          |               |       |  |
| ?   | Newsletters distributed at your ch  |            |             | •          | 28.2%       |               |       |  |
|     | Newsletters mailed to your home     |            | 9.4%        |            |             |               |       |  |
|     | Personal appearances                |            |             | <b>2</b>   | 5.3%        |               |       |  |
|     | Social media (Facebook, Twitter, e  |            |             | 18.6%      |             |               |       |  |
|     | The Banner                          |            |             |            |             | 55.9          | 9% 🔵  |  |
|     | E-mail                              |            |             |            | (           | <b>4</b> 0.7° | %     |  |
|     | Other                               | 2.19       | 6           |            |             |               |       |  |
|     |                                     |            |             |            |             |               |       |  |

Q68. What are the best ways for the denomination to keep you informed about the ministries you support through your Ministry Shares, gifts and offerings? You may select more than one.

#### **Decision-making**



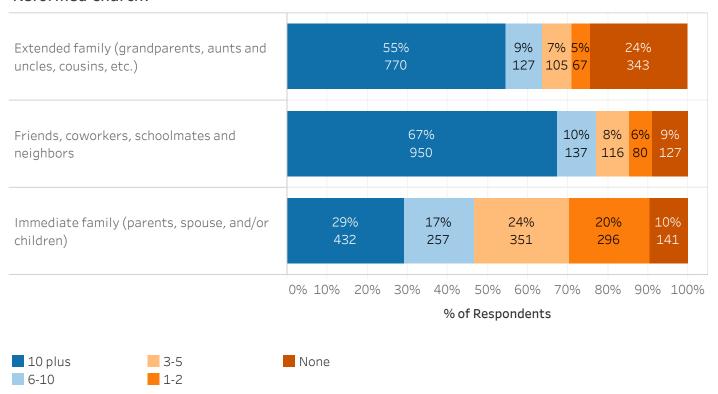
### Participation

| Q20. Which of the following is closest to            | We have more than enough volunteers     | 11.5% |
|--|---|-------|
|  | Recruiting volunteers is challenging    | 61.1% |
| [tills charch]:                                      | Not enough volunteers                   | 16.1% |
| Q21. In what ways have                               | Administrator                           | 7.4%  |
| you been involved in [your church]? Check as many as | Choir member                            | 25.4% |
| apply, including both former and current activities. | Church committee chairperson            | 26.1% |
| activities.  | Church committee member                 | 58.8% |
|  | Council or consistory officer           | 23.5% |
|  | Custodian                               | 4.3%  |
|  | Deacon                                  | 25.0% |
|  | Elder                                   | 30.3% |
|  | None of the above                       | 3.8%  |
|  | Organist or pianist                     | 7.9%  |
|  | Other instrumentalist                   | 7.3%  |
|  | Pastor (senior, associate, youth, etc.) | 4.2%  |
|  | Praise team                             | 19.7% |
|  | Small group leader                      | 31.6% |
|  | Small group member                      | 66.0% |
|  | Sunday or church school teacher         | 45.2% |
|  | Usher or greeter                        | 33.8% |
|  | Worship leader                          | 11.1% |
|  | Youth leader                            | 16.7% |
|  | Other (specify):                        | 20.7% |

### Christian Day Schools

| Q70. Please indicate your   | Strongly agree               | 16.9% |
|---|------------------------------|-------|
| agreement or disagreement with this statement: "Personal support for Christian day schools is a requirement to be part of a covenant community of believers." | Agree                        | 19.0% |
|   | Neutral                      | 18.2% |
|   | Disagree                     | 19.7% |
|   | Strongly disagree            | 18.0% |
| Q71. In the past year, how  | Gave a financial gift        | 53.6% |
| have you supported one or<br>more Christian day<br>schools?   | Paid tuition                 | 20.5% |
| 5010015:  | Participated in a fundraiser | 40.1% |
|   | Prayer support               | 44.7% |
|   | Volunteered time             | 23.8% |
|   | Other, specify               | 4.6%  |
|   | None of the above            | 20.5% |

## About how many people do you know in each category below who are in the Christian Reformed Church?



#### Demographics: Gender and Marital Status

| Q73. Are you:   | Female                | 53.9% |
|---|-----------------------|-------|
|   | Male                  | 43.1% |
| Q75. Please check any marital status that currently applies to you. | Single, never married | 6.4%  |
|   | Married once          | 75.0% |
|   | Remarried             | 5.8%  |
|   | Separated or divorced | 3.5%  |
|   | Widowed               | 7.3%  |
|   | Other                 | 1.0%  |

### Demographics: Race (US)

| Q87. How would you describe yourself? Check as many as apply. | Asian/Asian American                | 4.8% |       |
|---|-------------------------------------|------|-------|
|   | Black/African American              | 0.6% |       |
|   | Hispanic/Latino                     | 1.7% |       |
|   | Native Hawaiian/other Pacific Islan | 0.1% |       |
|   | White/Caucasian/Anglo               |      | 87.7% |
|   | North American Indian/Indigenous    | 0.8% |       |
|   | Other                               | 1.7% |       |
|   | Prefer not to say                   | 2.3% |       |
| Q88. Are you of Hispanic,                                     | Cuban                               | 0.1% |       |
| Latino, or Spanish origin?                                    | Mexican, Chicano, etc.              | 0.8% |       |
|   | Puerto Rican                        | 0.2% |       |
|   | Another Hispanic, Latino, etc.      | 0.6% |       |
|   | No                                  |      | 91.0% |
| Q89. What is your race or                                     | American Indian or Alaska Native    | 0.7% |       |
| nationality?  | Asian Indian                        | 0.2% |       |
|   | Filipino                            | 0.4% |       |
|   | Guamanian or Chamorro               | 0.0% |       |
|   | Japanese                            | 0.1% |       |
|   | Korean                              | 3.8% |       |
|   | Native Hawaiian                     | 0.0% |       |
|   | Samoan                              | 0.0% |       |
|   | Vietnamese                          | 0.0% |       |
|   | Black or African American           | 0.6% |       |
|   | Other Asian                         | 0.6% |       |
|   | Other Pacific Islander              | 0.0% |       |
|   | White                               |      | 89.9% |

## Demographics: Race (Canada)

| Q92. Are you:                   | Arab  | 0.2%  |
|---------------------------------|---|-------|
| Check all that apply            | Black   | 0.3%  |
|                                 | Chinese   | 0.2%  |
|                                 | Filipino  | 0.0%  |
|                                 | Japanese  | 0.0%  |
|                                 | Korean  | 0.6%  |
|                                 | Latin American  | 0.2%  |
|                                 | White   | 91.0% |
|                                 | Other, please specify:  | 1.6%  |
|                                 | No answer   | 3.1%  |
|                                 | South Asian (e.g., East Indian,<br>Pakistani, Sri Lankan, etc.)         | 0.0%  |
|                                 | Southeast Asian (e.g., Vietnamese, Cambodian, Malaysian, Laotian, etc.) | 0.2%  |
|                                 | West Asian (e.g., Iranian, Afghan, etc.)                                | 0.0%  |
| Q93. Are you a member of        | Yes   | 0.5%  |
| an Indian Band/First<br>Nation? | No  | 0.3%  |

### Demographics: Education

Q80. Which of the following schools have you attended? Check as many as apply.

| ıg<br> ? | Christian day school (primary or secondary)   |          |       |          | 64.0% |
|----------|---|----------|-------|----------|-------|
|          | Public school (primary or secondary)          |          |       | <b>5</b> | 2.4%  |
|          | Secular private school (primary or secondary) | 4.1%     |       |          |       |
|          | Calvin University                             |          | 19.4% |          |       |
|          | Other denominationally-related college(s)     | •        | 15.3% |          |       |
|          | Public college(s) or university(ies)          |          |       | 5:       | 1.9%  |
|          | Other private or church-related college(s)    | <b>1</b> | 2.5%  |          |       |
|          | Other   | 4.2%     |       |          |       |
|          | None of the above                             | 0.7%     |       |          |       |
|          |   |          |       |          |       |

#### Demographics: Employment

| Demographics: Emplo                              | yment                                |               |
|--|--------------------------------------|---------------|
| Q84. What is your current                        | Full-time employment                 | ● 30.4%       |
| employment situation?<br>Check as many as apply. | Part-time employment                 | ● 15.6%       |
|  | Full-time student                    | ● 0.8%        |
|  | Part-time student                    | 1.1%          |
|  | Homemaker or primary caregiver       | • 10.1%       |
|  | Self-employed                        | ● 9.5%        |
|  | Own a business with employees        | ●3.4%         |
|  | Own an agricultural business         | • 4.6%        |
|  | Retired                              | • 41.4%       |
|  | Unemployed                           | 0.8%          |
|  | Actively looking for new work        | ● 1.6%        |
|  | Disabled or otherwise unable to wo   | 1.1%          |
|  | Volunteer or unpaid position         | • 4.9%        |
|  | None of the above                    | • 0.4%        |
|  | Other (specify):                     | ● 1.6%        |
| Q85. How would you                               | Ordained Christian ministry          | ● 5.2%        |
| describe your current vocation? Please check all | Lay Christian ministry               | ●11.0%        |
| areas of your calling in                         | Church leadership                    | ● 15.9%       |
| which you are active, whether paid or voluntary. | For-profit business                  | <b>1</b> 6.3% |
|  | Non-profit organization              | <b>1</b> 7.4% |
|  | Farming or agriculture               | ● 8.8%        |
|  | Entrepreneurship                     | ● 5.7%        |
|  | Social or political activism         | • 4.1%        |
|  | Missions and evangelism              | ● 6.6%        |
|  | Environmental stewardship            | • 5.1%        |
|  | Technology and social media ● 4.6%   | • 4.6%        |
|  | Engagement with children or youth    | <b>1</b> 7.3% |
|  | Cross-cultural/racial reconciliation | ● 2.9%        |
|  | None of the above                    | ● 22.4%       |
|  | Other (specify):                     | ●8.5%         |

### Demographics: Your Children's Education

| Q76. How many dependent  | None  | <b>1</b> 74.7% |
|--|---|----------------|
| children under age 18 do<br>you have living with you?                        | One   | <b>5</b> .8%   |
|  | Two   | 7.5%           |
|  | Three   | 6.1%           |
|  | Four  | 2.2%           |
|  | Five or more  | 0.7%           |
| Q77. How many dependent  | None  | 9.3%           |
| children under age 18 do<br>you have living with<br>you who attend a private | One   | ● 3.9%         |
| Christian school?  | Two   | <b>4.5%</b>    |
|  | Three   | ● 3.1%         |
|  | Four  | 0.8%           |
|  | Five or more  | 0.4%           |
| Q78. Do your children  | No  | 1.7%           |
| regularly attend Children's Ministry/catechism classes?                      | Yes, through sixth grade  | ●3.3%          |
|  | Yes, through junior high  | 1.4%           |
|  | Yes, through high school  | 9.1%           |
|  | Does not apply - I have no children of that age                         | ■3.0%          |
|  | Does not apply - My church does not offer classes for my children's age | 2.0%           |
|  | Other (specify)   | 1.4%           |

### Demographics: Disability, Residential Setting

| Q81. Is there anyone living in your household with any of the following disabilities? | Physical disability (e.g., blindness, deafness, M.S., paralysis) | 6.4%  |
|---|--|-------|
|   | Cognitive disability   | 2.8%  |
|   | Mental health diagnosis  | 8.9%  |
|   | Learning disability  | 4.2%  |
|   | Drug or alcohol addiction  | 1.4%  |
|   | None of the above  | 75.7% |
| Q82. How would you describe the area in which you live?                               | A large city (750,000 or more)                                   | 8.1%  |
|   | The suburbs of a large city                                      | 12.3% |
|   | A medium-sized city (150,000 to 749,000)                         | 13.1% |
|   | The suburbs of a medium-sized city                               | 6.8%  |
|   | A small city (50,000 to 149,000)                                 | 12.9% |
|   | A large town (10,000 to 49,000)                                  | 15.0% |
|   | A small town (less than 10,000)                                  | 14.4% |
|   | Open country, not a farm   | 7.5%  |
|   | A farm   | 6.9%  |